


## MONTHLY MEMBERSHIP PROGRESS REPORT

## District 9 SW

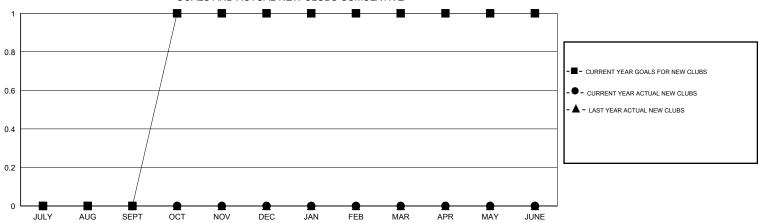
Results as of: 2/29/2016



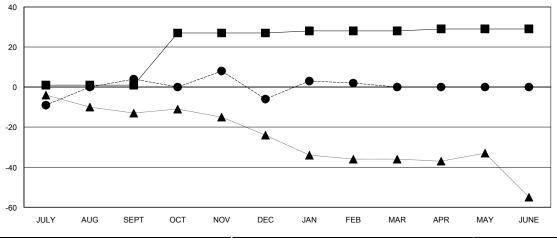
Clubs  RESULTS FOR 2015-2016						
JULY/AUG/SEPT OCT/NOV/DEC JAN/FEB/MAR APR/MAY/JUNE	0 1 0	0 0 0	0 0 0	0 0 0		

Members							
RESULTS FOR 2015-2016							
QUARTER	NEW MEMBER GOAL	CHARTER AND NEW MEMBERS ADDED	DROPPED MEMBERS	NET GAIN/LOSS			
JULY/AUG/SEPT	1	29	25	4			
OCT/NOV/DEC	26	20	30	-10			
JAN/FEB/MAR	1	15	7	8			
APR/MAY/JUNE	1	0	0	0			

## GOALS AND ACTUAL NEW CLUBS CUMULATIVE



## GOALS AND ACTUAL MEMBERS CUMULATIVE



-■-	CURRENT YEAR GOALS FOR NEW
MEMA	EDG

- - CURRENT YEAR ACTUAL MEMBERS

- ▲ - LAST YEAR ACTUAL MEMBERS

DROPPED CLUBS: 0	
DROPPED MEMBERS	
DECEASED	8
CLUB CANCELLED	0
OTHER	54
TOTAL	62

23 CLUBS OF 54 ADDED 1 OR MORE NEW MEMBERS	GENDER DISTRIBL  MALE  FEMALE	<u>JTION</u> 1,023 (71.09%) 416 (28.91%)	
CLICK HERE FOR HEALTH ASSESSMENT DATA	FAMILY UNIT MEMBERS HEAD OF HOUSEHOLD		379 186

NON-HEAD OF HOUSEHOLD

193